

MCX Stock Exchange Weekly Debt Market Update

September 21st to 27th September, 2013

Market Developments

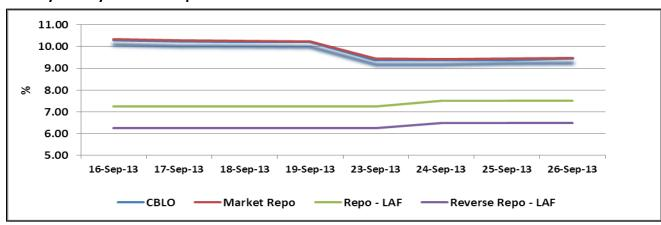
- SEBI DRG Study: Foreign Investment in Indian Government Bond Marketmore ... Report
- RBI: Enhancement of limit for overseas Foreign
 Currency Borrowings by Authorised Dealer Banks
 more
- RBI asks banks to charge uniform interest rate on retail EMI schemes....more
- Global bond index entry on RBI's radar....more
- RBI: Will take action including OMOs to ensure liquidity....more
- Corporate default rate at decade-high of 4.5%....more
- LIC to buy Rs 1850 crore non-convertible debentures (NCDs) of private companies....more

Reserves Position					
As on (Rs. Crore)	CRR*				
18/09/13	318,397	301,380 (A)			
25/09/13	311,830	304,710 (B)			
% Change	-2.06%	1.10%			

Source: RBI; latest data for 25/09/13 as on 30/09/13 CRR* stands for Cash Reserve Requirement (Average Daily) for the fortnight ending 20/09/13 (A) and 04/10/13 (B)

Movement of International Overnight Rate Benchmarks						
Interbank rates	As on 20/09/13	As on 27/09/13	% Change			
MIBOR	10.3391	9.5507	-7.63%			
GBP LIBOR	0.47875	0.47375	-1.04%			
Yen Libor	0.08071	0.07643	-5.30%			
USD LIBOR	0.1119	0.1093	-2.32%			
Source : Bloomberg						

Weekly Money Market Snapshot

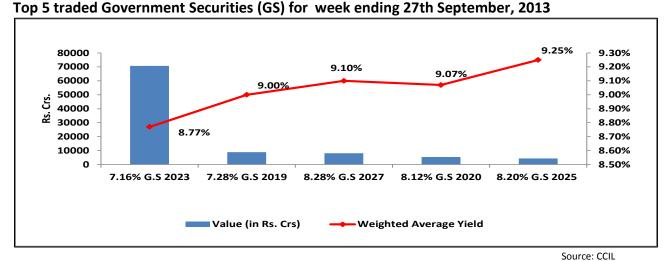


Source: RBI

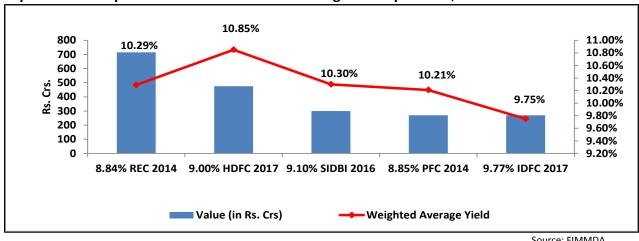
Week Ending	Parameters	CBLO (overnight)	Market Repo (Overnight)	Cumulative Liquidity Adjustment Facility	
(in Rs. Crs)				Repo	Reverse Repo
20/09/13	Cumulative Amount	356,143	102,174	198,786	194
	ADT	59,357	25,543	39,757	39
27/09/13	Cumulative Amount	382,522	113,559	201,916	2,417
	ADT	63,754	28,390	40,383	483
W-o-W % Chang	ge (Cumulative Amount)	7.41%	11.14%	1.57%	1145.88%
ADT: Average Daily Turnover Source : RBI					

Turnover: Corporate Bonds, Certificate of Deposits & Commercial Paper

Week Ending on		CB's*		CD's		CP's		Total	
(Amt in Crs)	Parameters	No. of Trades	Value	No. of Trades	Value	No. of Trades	Value	No. of Trades	Value
20/09/13	Cumulative Amount	1,035	13,554	622	33,473	105	5,009	1,762	52,036
	ADT	207	2,711	124	6,695	21	1,002	352	10,408
27/09/13	Cumulative Amount	1032	15,501	637	31,819	107	5,067	1,776	52,387
	ADT	258	3,875	127	6,364	21	1,013	406	11,252
W-o-W % Change (Cumulative Amount) -0.29% 14.36% 2.41% -4.94% 1.90% 1.16% 0.79%					0.67%				
ADT: Average Daily Turnover; CB's data available till 26/09/13 Source : FIMMDA & SEBI									



Top 5 traded Corporate Bonds for the week ending 27th September, 2013



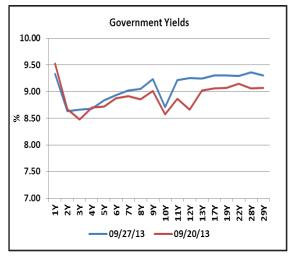
Source: FIMMDA

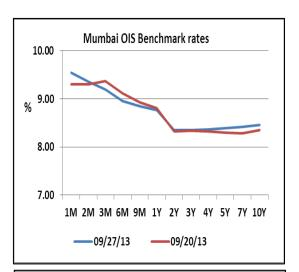
Note: REC: Rural Electrification Corporation Ltd.; HDFC: Housing Development Finance Corporation Ltd.;

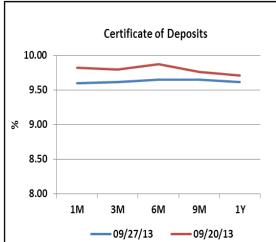
SIDBI: Small Industries Development Bank Of India; PFC: Power Finance Corporation Ltd.;

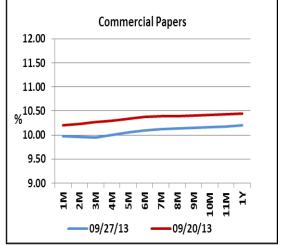
IDFC: Infrastructure Development Finance Company

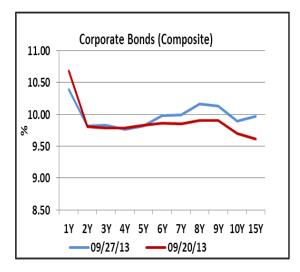
Benchmark Rates: A week - on - week comparison











Source: Bloomberg

Now, access the "Weekly Debt Market Update" from your smartphone. Follow us on





