

# MCX Stock Exchange Weekly Debt Market Update

August 24th to 31st, 2013

# Market Developments

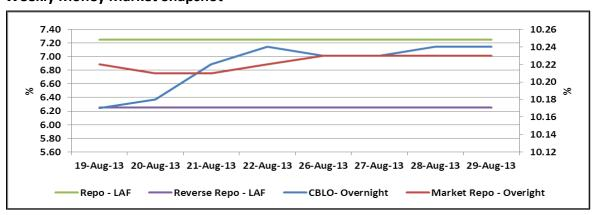
- RBI increases rate of interest subvention on export credit....more
- RBI to infuse Rs 8,000 cr via OMO to ease liquidity in market....more
- India's rupee set for worst month since 1992 on slowdown concern....more
- India eyes local-currency swaps....more
- RBI suggests 5 members for panel to screen new bank aspirants....more
- Indian Banks well capitalised to provide for bad loans: Manmohan Singh....more
- PSU banks' gross NPAs may touch 5% by March 2014- ICRA....more

Cash Reserves Position of Scheduled Commercial Banks			
Cash balances as on	Amount in Rs. Cr		
21/08/13	299,470		
28/08/13	318,292		
% Change	6.29%		

Source : RBI ,latest data available for 28/08/2013 as on 09/02/2013

Movement of International Overnight Rate Benchmarks					
Interbank rates	As on 23/08/13	As on % Change 3 30/08/13			
MIBOR	10.3694	10.3925	0.22%		
GBP LIBOR	0.4781	0.4775	-0.13%		
Yen Libor	0.0814	0.0814 0.0843			
USD LIBOR	<b>USD LIBOR</b> 0.1168 0.1163				
Source : Bloomberg					

### **Weekly Money Market Snapshot**



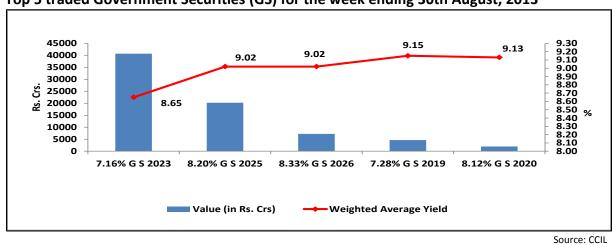
Source: RBI

Week Ending	Parameters	CBLO (overnight)	Market Repo (Overnight)	Cumulative Liquidity Adjustment Facility	
(in Rs. Crs)				Repo	Reverse Repo
23/08/13	Cumulative Amount	359,868	98,136	192,126	197
	ADT	59,978	24,534	38,425	49
30/08/13	<b>Cumulative Amount</b>	364,096	101,856	198,618	608
	ADT	60,683	25,464	39,724	122
W-o-W % Change ( Cumulative Amount) 1.17%			3.79%	3.38%	208.63%
ADT: Average Daily Turnover Source : RBI					

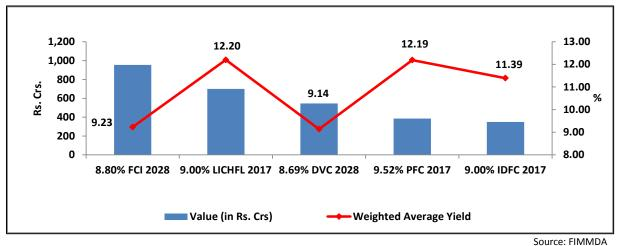
## Turnover: Corporate Bonds, Certificate of Deposits & Commercial Paper

Week Ending on		CB's		CD's		CP's		Total	
(Amt in Crs)	Parameters	No. of Trades	Value						
23/08/13	Cumulative Amount	1,385	17,973	497	17,316	128	5,745	2,010	41,033
	ADT	277	3,595	99	3,463	26	1,149	402	8,207
30/08/13	Cumulative Amount	1,439	19,646	454	16,577	165	9,146	2,058	45,369
	ADT	288	3,929	91	3,315	33	1,829	412	9,074
W-o-W % Change ( Cumulative Amount)		3.90%	9.31%	-8.65%	-4.27%	28.91%	59.21%	2.39%	10.57%
Source : FIMMDA & SEBI									

Top 5 traded Government Securities (GS) for the week ending 30th August, 2013

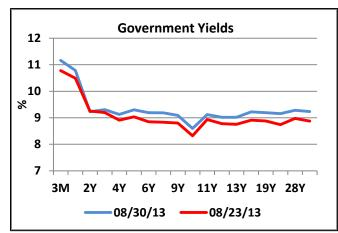


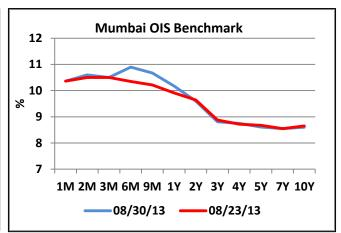
Top 5 traded Corporate Bonds for the week ending 30th August, 2013

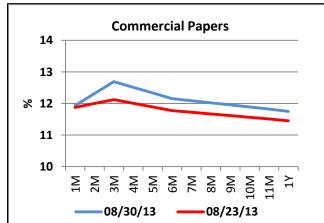


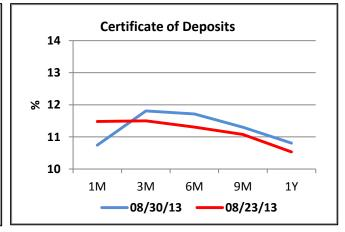
Note: FCI: Food Corporation of India; LICHFL: LIC Housing Finance Limited; DVC: Damodar Valley Corporation; PFC: Power Finance Corp. Ltd; IDFC: IDFC Limited

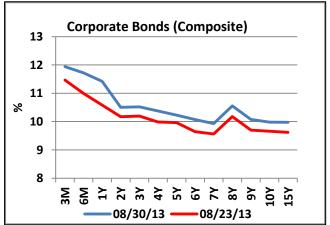
### > Benchmark Rates: A week - on - week comparison











Source: Bloomberg

Now, access the "Weekly Debt Market Update" from your smartphone. Follow us on



Exchange Square, Suren Road, Andheri (East), Mumbai 400 093 Tel.: +91-22-6731 9000 | Fax: +91-22-6731 9004 | Website: www.mcx-sx.com

